
PRO-113 | ALUMINUM PROFILE 113

END CAP W/ HOLE

PROFILE 113 IS A SURFACE MOUNTED 4 FOOT PROFILE THAT Illuminates on 3 sides to provide 160° of evenly distributed Light along with transparent end caps making profiles Installed end to end look like a single run.



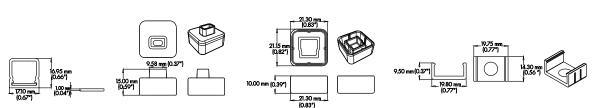
CROSS SECTION

DISTRIBUTOR:

CONTRACTOR:

TYPE

COMMENTS

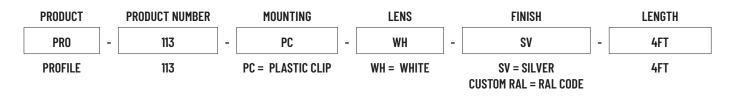


END CAP

PLASTIC CLIP

PHYSICAL		
DIMENSIONS	17.10mm (0.67") WIDTH *16.95mm (0.66") HEIGHT* 1219.20mm (48")	
INTERNAL WIDTH	12.10mm (0.47")	
MATERIALS	6063 ALUMINUM	
BEAM ANGLE	160°	
MOUNTING	WALL / SURFACE	
FINISH	ANODIZED SILVER OR CONSULT FACTORY FOR CUSTOM RAL COLORS	
TAPE COMPATIBLITY	K SERIES IP20 & IP67, J SERIES IP20 & IP67, C SERIES, G SERIES IP20 & IP67	
LENS & LIGHT LOSS FACTOR	WHITE = 30%	
LENS, PAIR OF END CAPS, AND PAIR O	F PLASTIC CLIPS INCLUDED	

ORDERING INFORMATION





PRO-113 | ALUMINUM PROFILE 113



ACCESSORIES (SOLD SEPARATELY)

AA-PRO-113-EC	PAIR OF END CAPS
AA-PRO-113-LENS-WH	4FT WHITE LENS
AA-PRO-113-PC	PAIR OF PLASTIC CLIPS

Ace Illuminations reserves the right to modify this specifcation without prior notice.